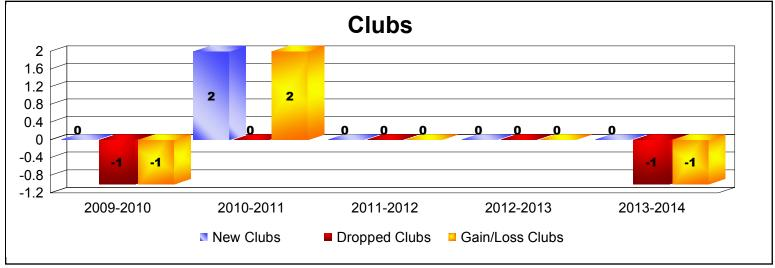
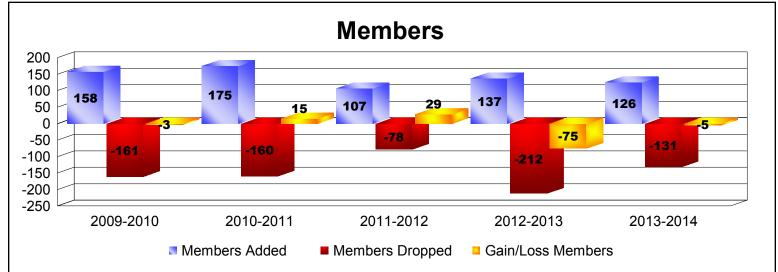
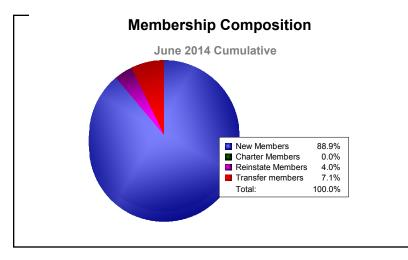
District 110BZ

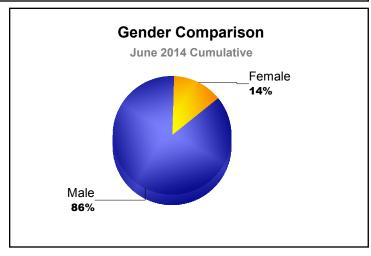
As of June 2014 Cumulative

Year	New Clubs	Dropped Clubs	Gain/ Loss Clubs	New Members	Charter Members	Reinstate Members	Transfer Members	Total Member Added	Total Members Dropped	Gain/ Loss Members
2009-2010	0	-1	-1	145	0	3	10	158	-161	-3
2010-2011	2	0	2	128	41	3	3	175	-160	15
2011-2012	0	0	0	106	0	0	1	107	-78	29
2012-2013	0	0	0	129	0	3	5	137	-212	-75
2013-2014	0	-1	-1	112	0	5	9	126	-131	-5
Average	0	0	0	124	8	3	6	141	-148	-8









MBR0065 Page 1 of 1 9/2/2014 12:29:45PM